## **Product Environmental Aspects Declaration**

EP and IJ printer (PCR-ID:AD-04)



No. AD-14-E352 Date of publication 2/28/2014



http://www.kyoceradocumentsolutions.co.jp/

Contact us

KYOCERA Document Solutions Inc.

Corporate CSR Division TEL: +81-6-6764-3760 FAX: +81-6-6764-3780



Lower part of main body is paper feeder [PF-740], left part is finisher [DF-790] as optional equipment.

It isn't included in the range of calculation.

# Color MFD

# TASKalfa 6551ci

Making Technology: Electrophotographic Printer (EP) Printng Speed: Monoclome 65 Pages per minute in A4 Color 65 Pages per minute in A4

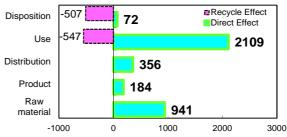
Maximum priting paper: A3 **Duplex function: Standard** 

#### [The Environmental load for life-cycle]

Consumption and discharge in a life cycle	All the stage sum totals
Global Warming (CO <sub>2</sub> equivalent)	3663kg ( 2609kg )
Acidification (SO <sub>2</sub> equivalent)	6.1kg ( 4.0kg )
Energy resources (crude oil equivalent)	75,118MJ ( 54,366MJ )

※Figures in ( ) indicated environmental impact including recycle effect \*note3

#### Warming load CO<sub>2</sub> equivalent of each stage[kg]



Use stage: Printing Mono 1,267,500/Col 1,267,500 A4 sheets in 5 years.

The environmental load of sheet in"Use" stage is not included in above data.

- 1. Original LCA data is available on PEIDS: Product Environmental Information Declaration Sheet, and Product Data Sheet.
- 2. Unified rules and requirements for EcoLeaf LCA, for intended product category, are available as a PCR; Product Specification Criteria. Visit EcoLeaf website under JEMAI homepage at http://www.jemai.or.jp/ecoleaf\_e/ for details.
- 3. Recycle Effect illustrates an indirect influence to other products/services
- 4. Basic Units used for calculations are based on Japan domestic data at this time, due to a lack of base data to establish localized Basic Unit for overseas locations adequately.
- 5. This declaration was produced using Product Category Rule intended for a product model sold in the Japanese market and using the qualitative and quantitative data collected in Japan

#### [Supplemental environmental information]

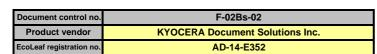
- ●Conformed to the International ENERGY STAR® Program.
- Manufactured at ISO14001 certified factories.
- Plastic housing and outer package: halogenated flame retardants are not


PCR review was conducted by: PCR Deliberation Committee, January 01, 2008, Name of reprentative: Youji Uchiyama, Independent verification of the declaration and data, according to ISO14025:2006 □internal ■external Third party verifier: < name of the third party verifier \*> Hiroo Sakazaki

Programme operator: Japan Environmental Management Association for Industry, ecoleaf@jemai.or.jp

<sup>\*</sup> In the case of an business entity certified as an Ecoleaf-data-collection system, the names of certification auditors are written.

### Product Environmental Information Data Sheet (PEIDS)





PCR name	EP and IJ Print	er	Product type	TASKalfa 6551ci				
PCR code	AD-04	Product weight (kg)	184.01	Package (kg)	59.27	Weight total (kg)	243.28	

				Life Cycle Stage	I India	Produ	uction	Distribution	Her	Discosition	Recycle
In/O	ut iten	ns			Unit	Raw material	Product	Distribution	Use	Disposition	Effect
		Е,	ooray C	Consumption	MJ	1.62E+04	3.55E+03	4.76E+03	5.03E+04	3.63E+02	-2.08E+04
			lergy C	onsumption	Mcal	3.86E+03	8.48E+02	1.14E+03	1.20E+04	8.66E+01	-4.96E+03
			ces	Coal	kg	1.45E+02	2.30E+01	1.11E-02	2.39E+02	4.05E-01	-1.73E+02
			isoni	Crude oil (for fuel)	kg	1.47E+02	2.71E+01	1.04E+02	3.96E+02	7.13E+00	-1.66E+02
			9	LNG	kg	2.86E+01	1.15E+01	1.60E+00	1.30E+02	3.07E-01	-2.46E+01
			Ener	Uranium content of an ore	kg	2.77E-03	1.56E-03	7.53E-07	1.19E-02	2.75E-05	-8.41E-04
	_			Crude oil (for material)	kg	5.47E+01	0	0	1.70E+02	0	-1.36E+02
	읉	(0		Iron content of an ore	kg	1.12E+02	0	0	3.96E+01	0	-1.43E+02
	Ιď	Se		Cu content of an ore	kg	3.41E+00	0	0	6.18E-01	0	-6.20E+00
	Ins	ğ		Al content of an ore	kg	4.87E+00	0	0	1.00E+01	0	-1.42E+01
	l o	resources	S	Ni content of an ore	kg	6.51E-01	0	0	1.56E+00	0	-2.21E+00
	Ö	5	resources	C content of an ore	kg	9.18E-01	0	0	2.12E+00	0	-3.04E+00
	l ee	ple	ă	Mn content of an ore	kg	6.60E-01	0	0	4.54E-01	0	-4.34E-01
	١Ħ	sti	980	Pb content of an ore	kg	1.67E-01	0	0	4.34E-02	0	-5.19E-01
	esc	an		Sn content of an ore	kg	0	0	0	0	0	0
	Impact by Resource Consumption	Exhaustible	6.0	Zn content of an ore	kg	1.67E+00	0	0	5.07E-01	0	-5.20E+00
	by		Mineral	Au content of an ore	kg	0	0	0	0	0	0
	ರ		Σ	Ag content of an ore	kg	0	0	0	0	0	0
S	pa			Silica Sand	kg	5.27E+00	0	0	9.40E-01	0	-4.60E+00
anaiyses	<u>=</u>			Halite	kg	3.04E+01	0	0	1.19E+01	3.26E-02	-3.70E+01
aj.				Limestone	kg	2.38E+01	0	0	8.38E+00	2.11E+00	-2.46E+01
an				Natural soda ash	kg	3.95E-01	0	0	4.45E-02	0	-2.29E-01
>				Wood	kg	8.39E+01	0	0	1.49E+02	0	-2.01E+02
윧			i	Water	kg	7.11E+04	1.84E+04	8.43E+00	1.71E+05	3.39E+02	-4.83E+04
Inventory	Ħ	t		CO2	kg	9.21E+02	1.82E+02	3.38E+02	2.06E+03	7.23E+01	-1.02E+03
É	neı			Sox	kg	6.64E-01	1.38E-01	1.62E-01	1.68E+00	5.24E-02	-9.94E-01
	on.		ere	Nox	kg	1.10E+00	1.16E-01	8.61E-01	2.44E+00	3.81E-01	-1.62E+00
	Ξ		ਵੱ	N2O	kg	7.40E-02	2.69E-03	6.72E-02	1.92E-01	4.91E-04	-1.11E-01
	eu		lsc	CH4	kg	7.31E-03	4.18E-02	2.01E-06	3.17E-02	7.34E-05	-1.96E-03
	l je		Atmosphere	CO	kg	1.45E-01	2.67E-02	7.87E-02	4.52E-01	1.29E-01	-2.17E-01
	5		ά	NMVOC	kg	1.43E-02	8.15E-03	3.94E-06	6.21E-02	1.44E-04	-3.84E-03
	ge		\$	CxHy	kg	3.60E-02	7.95E-04	3.66E-02	6.19E-02	6.42E-03	-5.28E-02
	Jar			Dust	kg	1.26E-01	6.81E-03	9.98E-02	1.94E-01	2.53E-02	-1.93E-01
	sch	E	.⊑	BOD	kg	-	2.08E-03	-	-	-	-
	Q	yste	domain	COD	kg	-	-	-	-	-	-
	mpact by Emission/Discharge to the environment	to Water system	- o	N total	kg	-	-	-	-	-	-
	iss	Vate	Water	P total	kg	-	-	-	-	-	-
	ШШ	to V	to \	SS	kg	-	-	-	-	-	-
	5		E	Unspecified Solid Waste	kg	6.93E+00	3.50E-02	0	7.47E+01	1.07E-03	-1.40E+01
	t		system	Slag	kg	3.75E+01	0	0	1.39E+01	0	-5.07E+01
	ba		Soils	Sludge	kg	9.12E+00	0	0	2.13E+01	0	-3.04E+01
	=		\$ \$	Low level radio-active waste	kg	1.94E-03	1.09E-03	5.26E-07	8.32E-03	1.92E-05	-5.87E-04
Ħ	> S		and the same	Energy resources (crude oil equivalent)	kg	2.97E+02	6.85E+01	1.06E+02	8.04E+02	7.98E+00	-3.14E+02
assessment	by Res		Drawath	Mineral resources (Iron ore equivalent)	kg	1.46E+03	0	0	1.57E+03	0	-3.90E+03
SSe	center		ere	Global Warming (CO2 equivalent)	kg	9.41E+02	1.84E+02	3.56E+02	2.11E+03	7.24E+01	-1.05E+03
ISSE	toenito		hds	Acidification (SO2 equivalent)	kg	1.44E+00	2.19E-01	7.65E-01	3.39E+00	3.19E-01	-2.13E+00
a t	schage		off	Ozone Depletion (CFC-11 equivalent)	kg	0	0	0	0	0	0
Impact	Blon / D	ā <		Photochemical Oxidant	kg	7.19E-02	6.82E-03	5.53E-02	1.30E-01	1.30E-02	-1.02E-01
<u>E</u>	by Dra		annua .	Eutrophication (Phosphate equivalent)	kg	0	0	0	0	0	0
fat. t.		a dance P		nmmon rules]							

### I. Stage related

- A. "Production" stage is intended for two sub-stages listed below
- (1) "Raw material" production: consists of mining, transportation and raw material production.
- (2) "Product" production: consists of the parts processing, assembly and installation.
- B. "Distribution" stage is intended for transportation of produced product. Transportation of consumables and maintenance goods (e.g. replacement parts) for use of the product are included into "Use" stage.
- C. "Use" stage is intended for use of the product (active mode, standby mode, etc.) and production, transportation to disposal/recycle of consumables/maintenance goods (e.g. replacement parts).
- D. 'Disposition/Recycle' stage is intended for environmental impacts by product disposition/recycle, and deduction by recycling (e.g. impact reduction of raw material production)
- E. "Recycle Effect" illustrates an indirect environmental influences to other products/services by use of reclaimed materials/parts, and/or by supply of used products to other businesses for material reclaim/parts reuse Case 1: Use of reclaimed materials/parts: Sum of increase of environmental impact by collection activities of used materials/parts, and decrease by volume reduction of used materials/parts.
- Case 2: Supply of used products to other businesses for material reclaim/parts reuse: Sum of increase of environmental impact by materials/parts reclaiming process, and decrease by volume reduction of new materials/parts production.

- A. Data of mineral ore on "Exhaustible resources" are presented in weight of pure ingredients (e.g. iron, aluminum) in the ore.
- B. Data on energy resources are presented based on origin in calorific value, e.g. Data on uranium ore presents weight of uranium concentrate, which is available for use as an atomic fuel.
- C. Data of discharge to water system are in actual figure (not calculated using unit function in inventory analyses).

#### III Impact analyses

Result of the "Impact analyses" is found in converting results of inventory analyses into total amount of a reference material (e.g. CO<sub>2</sub> in case of "Global Warming").

- A. Impact "by resource consumption" represents magnitude of impacts to resource depletion.
- B. Impact "by emission/discharge to environment" represents magnitude of impacts to Atmosphere. Water and Soil system.

#### IV Data entry format

- A. Exponential notation, after the decimal point to two, should be used.
- B. Indicate "0" instead exponential notation, if the result of calculation or estimation is considered as "zero" or negligible in comparison to related results.
- C. Indicate " " if calculation nor estimation can not be done, in order to differentiate to indicate "zero".
  - (BGD for material production are for production from mineral ore. Those data do not include reclaiming processes like recovery from scrap.)

#### [Notes for readers: Target product specific]

- 1. We include package and attached articles, such as CD-ROM, operation manual in the product weight. Toner container as standard is included in the use stage, not in the product weight.
- 2. Production stage: Environmental impacts on main product, toner supplied with and drum are included in this stage. Production of main product is included as China production. Toner and drum are included as Japan production.
- 3.Transportation stage: Marine transport distance of a main product is 2.600km and domestic transport distance based on PCR provisions is 100km. 4.Use stage: Based on PCR provision, impact on 1.267.500 sheets monochrome printing and 1.267.500 sheets color printing by user for five years is considered.
- 5.Disposal/Recycle: We have calculated on the basis of a performance-based recycle scenario.
- This declaration was produced using Product Category Rule intended for a product model sold in the Japanese market and using the qualitative and quantitative data collected in Japan.

#### **Product data sheet**

(lanut data and navanatara far I CA

Document control no.	F-03s-02
Product vendor	KYOCERA Document Solutions Inc.
EcoLEaf registration no.	AD-14-E352



PCR name	EP & IP Printer (PCR-ID:AD-04)	Product type	TASKalfa 6551ci				
LCA/LCIA in units of:	1 Unit	Product weight (kg)	184.01	Package (kg)	59.27	Weight total (kg)	243.28

1. Product information (per unit): parts etc. by material and by process/assembly method

	Bre	eakdown of p	rimary materials		Math breakdown of parts, which	ch need to apply	Processing / Assembly Base U	nits (Parts B, C)
	Material name	Weight (kg)	Material name	Weight (kg)	Process name	Weight (kg)	Process name	Weight (kg)
	Carbon steel(kg)	9.97E+01	Rrubber (kg)	1.87E-01	Press molding:Iron (kg)	1.04E+02	Parts assembly (kg)	2.43E+02
	SUS (kg)	4.11E+00	Paper (kg)	2.46E+01	Press molding:Nonferrous metal (kg)	6.98E+00		
	Cu (kg)	3.65E+00	Wood (kg)	3.08E+01	Injection molding (kg)	5.94E+01		
oduct	Al (kg)	4.02E+00	Assembled circuit board (kg)	6.69E+00	Blow molding (kg)	3.93E-01		
	Other metals (kg)	4.13E-02	Medium-sized motor (kg)	6.99E+00	Glass molding (kg)	2.72E+00		
	Glass (kg)	2.72E+00						
	Thermoplastics resin (kg)	5.91E+01						
	thermosetting resin (kg)	7.19E-01						
	Subtotal	1.74E+02	Subtotal	6.93E+01				
		Total		2.43E+02	Subtotal	1.73E+02	Subtotal	2.43E+02

Note

2. Production site information (per unit): Consumption and discharge/emission for production/processing/assembly within the site.

SOx and NOx should be indicated in SO<sub>2</sub>, NO<sub>2</sub> equivalent.

ion	Classification	Energy	Material	Energy	Energy		
umpti	Distribution	Electricity (kWh)	Industrial water (kg)	Heavy oil as fuel (kg)	Gasoline as fuel (kg)		
Consul	Quantity	1.72E+02	9.29E+02	1.09E+00	2.58E-02		
	Note						
arge	Classification	Water system	Atmosphere				
Disch	Distribution	BOD	CH4				
/wis	Quantity	2.08E-03	3.76E-02				
Emis	Note	•					

Note

3. Distribution stage information (per unit): means, distance, loading ratio, consumptions and emissions/discharges.

Distribution	Means of transportation	Diesel truck:10 ton (kg·km)	Freight by ship (kg·km)						
	Conditions	Mass(kg)	Distance (km)	Loading Ratio(%w)	Load(kg·km)	Mass(kg)	Distance (km)	Loading Ratio(%w)	Load(kg·km)
	Quantity	2.43E+02	1.00E+02	2.19E+01	1.11E+05	2.43E+02	2.60E+03	1.00E+01	6.33E+06
	Note								

Note

4. Use stage (per unit): use condition (mode, term) including active mode, standby mode and maintenance.

4.1 Product and accessories subject to this analysis

	Classification	Consumption	Consumption	Process	Process	Process	Process	Process	Process
	Distribution	Electricity (kWh)	Industrial water (kg)	Injection molding (kg)	Blow molding (kg)	Parts assembly (kg)	Diesel truck:2 ton (kg·km)	Press molding:Iron (kg)	Press molding:Nonferrous metal (kg)
	Quantity	2.62E+03	7.48E+02	9.03E+01	8.59E-01	2.12E+02	1.12E+05	3.97E+01	8.71E+00
	Note								
	Classification	Process	Consumption	Consumption	Consumption	Consumption	Consumption	Consumption	Consumption
duct	Distribution	Glass molding (kg)	Carbon steel(kg)	SUS (kg)	Cu (kg)	Al (kg)	Other metals(kg)	Glass (kg)	Thermoplastics resin (kg)
Prod	Quantity	1.00E-01	3.39E+01	9.84E+00	6.14E-01	9.38E+00	1.65E-01	1.00E-01	2.16E+02
_	Note								
	Classification	Consumption	Consumption	Consumption	Consumption	Consumption			
	Distribution	thermosetting resin (kg)	Rrubber (kg)	Paper (kg)	Assembled circuit board (kg)	Medium-sized motor (kg)			
	Quantity	8.59E-01	1.21E-01	6.99E+01	1.46E+00	1.17E+00			
	Note								

Note

4.2 Disposition/Recycle information on consumables and replacement parts

	Classification	Process	Process	Process	Process	Process	Process	Process	Deduction
les	Distribution	Recycle:to copper plate (kg)	Recycle:to Thermoplastic pellet (kg)	Recycle:to corrugated cardboard (kg)	Shredding (kg)	Recycle:to cold-rolled steel (kg)	Recycle:to Aluminum plate (kg)	Recycle:to Glass(kg)	Carbon steel(kg)
	Quantity	3.24E+00	9.03E+01	6.99E+01	2.17E+02	4.39E+01	9.38E+00	1.00E-01	3.39E+01
nab	Note								
ınsı	Classification	Deduction	Deduction	Deduction	Deduction	Deduction	Deduction		
Sol	Distribution	SUS (kg)	Cu (kg)	Al (kg)	Other metals(kg)	Thermoplastics resin (kg)	Paper (kg)		
	Quantity	9.84E+00	3.24E+00	9.38E+00	1.65E-01	9.03E+01	6.99E+01		
	Note								

Note

5. Disposition/Recycle stage information (per product): process method and scenarios

	Classification	Process	Process	Process	Process	Process	Process	Process	Process
	Distribution	Diesel truck:10 ton (kg·km)	Diesel truck:2 ton (kg·km)	Electricity (kWh)	Incineration: Industrial waste (kg)	Shredding (kg)	Recycle:to cold-rolled steel (kg)	Recycle:to copper plate (kg)	Recycle:to Aluminum plate (kg)
	Quantity	4.44E+04	1.01E+05	7.40E-01	3.26E+01	2.12E+02	1.04E+02	1.73E+01	4.02E+00
	Note								
	Classification	Process	Process	Process	Deduction	Deduction	Deduction	Deduction	Deduction
Scenario	Distribution	Recycle:to Thermoplastic pellet (kg)	Recycle to corrugated cardboard (kg)	Recycle:to Glass (kg)	Carbon steel(kg)	SUS (kg)	Cu (kg)	Al (kg)	Other metals (kg)
cer	Quantity	5.91E+01	2.46E+01	2.72E+00	9.97E+01	4.11E+00	1.73E+01	4.02E+00	4.13E-02
S	Note								
	Classification	Deduction	Deduction	Deduction					
	Distribution	Thermoplastics resin (kg)	Paper (kg)	Glass (kg)					
	Quantity	5.91E+01	2.46E+01	2.72E+00					
	Note								

Note

6. Others