Product Environmental Aspects Declaration

EP and IJ printer (PCR-ID:AD-04)



No. AD-14-E399 Date of publication 05/21/2014



Contact us KYOCERA Document Solutions Inc.

Corporate CSR Division TEL: +81-6-6764-3760 FAX: +81-6-6764-3780



http://www.kyoceradocumentsolutions.co.jp/ **ECOSYS M3550idn**

Making Technology: Electrophotographic Printer (EP) Printng Speed: Monoclome 50 Pages per minute in A4

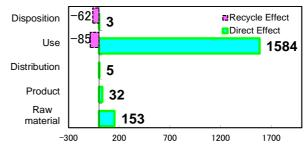
Maximum priting paper: A4 **Duplex function: Standard**

The Environmental load for life-cycle

Consumption and discharge in a life cycle	All the stage sum totals
Global Warming (CO ₂ equivalent)	1777kg (1630kg)
Acidification (SO ₂ equivalent)	2.3kg (2.0kg)
Energy resources (crude oil equivalent)	39,634MJ (36,375MJ)

*Figures in () indicated environmental impact including recycle effect *note3

Warming load CO2 equivalent of each stage[kg]



Use stage: Printing Mono 1,500,000

A4 sheets in 5 years.

The environmental load of sheet in"Use" stage is not included in above data.

Notes

- 1. Original LCA data is available on PEIDS: Product Environmental Information Declaration Sheet, and Product Data Sheet.
- 2. Unified rules and requirements for EcoLeaf LCA, for intended product category, are available as a PCR: Product Category Rule.. Visit EcoLeaf website under JEMAI homepage at http://www.ecoleaf-jemai.jp/eng/ for details.
- 3. Recycle Effect illustrates an indirect influence to other products/services.
- 4. Basic Units used for calculations are based on Japan domestic data at this time, due to a lack of base data to establish localized Basic Unit for overseas locations adequately.
- 5. This declaration was produced using Product Category Rule intended for a product model sold in the Japanese market and using the qualitative and quantitative data collected in Japan.

[Supplemental environmental information]

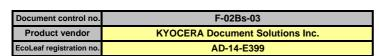
- Conformed to the International ENERGY STAR® Program.
- Manufactured at ISO14001 certified factories.
- Plastic housing and outer package: halogenated flame retardants are not used.


PCR review was conducted by: PCR Deliberation Committee, January 01,2008, Name of reprentative: Youji Uchiyama, Independent verification of the declaration and data, according to ISO14025 ☐ internal ■ external Third party verifier: < name of the third party verifier *> Hiroo Sakazaki

Programme operator: Japan Environmental Management Association for Industry, ecoleaf@jemai.or.jp

^{*} In the case of an business entity certified as an Ecoleaf-data-collection system, the names of certification auditors are written. The EcoLeaf is an environmental labeling program that belongs to the ISO-Type III category.

Product Environmental Information Data Sheet (PEIDS)





PCR name	EP and IJ printer		Product type	ECOSYS M3550idn			
PCR code	AD-04	Product weight (kg)	24.2	Package (kg)	5.87	Weight total (kg)	30.07

				Life Cycle Stage	I Inda	Produ	uction	Distribution	Hee	Discontinu	Recycle
ln/Οι	ut iten	ns			Unit	Raw material	Product	Distribution	Use	Disposition	Effect
				\	MJ	2.89E+03	6.44E+02	6.45E+01	3.60E+04	3.77E+01	-3.26E+03
		Er	nergy C	Consumption	Mcal	6.91E+02	1.54E+02	1.54E+01	8.60E+03	9.00E+00	-7.78E+02
			Sec	Coal	ka	1.48E+01	3.94E+00	1.50E-04	1.81E+02	2.22E-02	-1.17E+01
			sonu	Crude oil (for fuel)	kg	3.07E+01	4.78E+00	1.41E+00	2.68E+02	7.64E-01	-3.33E+01
			<u>6</u>	LNG	kg	5.41E+00	1.97E+00	2.17E-02	9.96E+01	2.25E-02	-3.00E+00
			Enel	Uranium content of an ore	kg	5.54E-04	2.66E-04	1.02E-08	1.20E-02	1.50E-06	-1.26E-04
	⊆			Crude oil (for material)	kg	1.23E+01	0	0	4.29E+01	0	-2.62E+01
	읉	w		Iron content of an ore	kg	7.69E+00	0	0	2.96E+00	0	-9.16E+00
	Ε̈́	Ce		Cu content of an ore	kg	6.85E-01	0	0	5.07E-01	0	-2.18E+00
	ns	声		Al content of an ore	kg	3.40E-01	0	0	4.18E-01	0	-6.37E-01
	ou	SSC	တ္သ	Ni content of an ore	kg	1.24E-02	0	0	4.63E-03	0	-1.71E-02
	Ö	2	ည	C content of an ore	kg	1.90E-02	0	0	7.29E-03	0	-2.63E-02
	2	e e	ā	Mn content of an ore	kg	3.49E-02	0	0	1.65E-02	0	-1.03E-02
	no	ısti	es	Pb content of an ore	kg	3.36E-02	0	0	4.11E-02	0	-1.77E-01
	es	Jac	-	Sn content of an ore	kg	0	0	0	0	0	0
	Impact by Resource Consumption	Exhaustible resources	Wineral resources	Zn content of an ore	kg	3.31E-01	0	0	4.05E-01	0	-1.74E+00
	ð		j <u>e</u>	Au content of an ore	kg	0	0	0	0	0	0
	g		2	Ag content of an ore	kg	0	0	0	0	0	0
Se	ğ			Silica Sand	kg	1.26E+00	0	0	1.05E+00	0	-1.46E+00
yse	드			Halite	kg	3.01E+00	0	0	1.79E+00	2.51E-04	-2.42E+00
Jai				Limestone	kg	2.03E+00	0	0	1.89E+00	1.62E-02	-1.85E+00
ā				Natural soda ash	kg	1.22E-01	0	0	9.73E-02	0	-8.99E-02
J.			1	Wood	kg	1.29E+01	0	0	6.86E+01	0	-8.12E+01
Ĕ			1	Water	kg	1.43E+04	3.21E+03	1.14E-01	1.59E+05	1.71E+01	-6.98E+03
Inventory anaiyses	ent			CO2	kg	1.49E+02	3.17E+01	4.58E+00	1.56E+03	2.93E+00	-1.42E+02
=	Ĕ		Φ	Sox	kg	9.57E-02	2.38E-02	2.50E-03	1.13E+00	3.25E-03	-9.02E-02
	ō		to Atmosphere	Nox	kg	1.99E-01	2.09E-02	1.68E-02	1.25E+00	3.72E-02	-2.55E-01
	Ξ	-	ğ	N2O	kg	1.38E-02	5.53E-04	8.38E-04	6.96E-02	4.54E-05	-1.67E-02
	Φ		ĕ	CH4	kg	1.48E-03	1.29E-02	2.73E-08	3.21E-02	4.02E-06	-3.24E-04
	÷		ŧ	CO	kg	1.84E-02	4.60E-03	3.42E-03	2.35E-01	1.42E-02	-1.68E-02
	9	`	0	NMVOC	kg	2.89E-03	1.39E-03	5.34E-08	6.28E-02	7.87E-06	-6.32E-04
	ığı		-	СхНу	kg	6.56E-03	1.83E-04	5.77E-04	2.03E-02	7.39E-04	-7.97E-03
	ha			Dust	kg	2.00E-02	1.29E-03	1.72E-03	7.80E-02	2.93E-03	-2.28E-02
)isc	tem	ain	BOD	kg	-	1.90E-04	-	-	-	-
	7/	sys	don	COD	kg	-	-	-	-	-	-
	sio	to Water system	Water domain	N total	kg	-	-	-	-	-	-
	nis	8	8	P total	kg	-	-	-	-	-	-
	Ē		٩	SS	kg	4.545.00	-	-	-	- 0.005.00	4.005.00
	t b		sten	Unspecified Solid Waste	kg	1.51E+00	8.52E-03	0	2.31E+01	8.20E-06	-1.86E+00
	act		Soilsystem	Slag	kg	2.97E+00 4.70E-01	0	0	2.24E+00 8.96E-01	0	-4.78E+00 -1.37E+00
	Impact by Emission/Discharge to the environment		So	Sludge	kg	4.70E-01 3.88E-04	1.86E-04	7.13E-09	8.96E-01 8.37E-03	1.05E-06	-1.37E+00 -8.80E-05
-			\$	Low level radio-active waste	kg	5.12E+01	1.86E-04 1.19E+01	1.43E+00	6.02E+02	8.18E-01	-8.80E-05 -4.54E+01
assessment	by Res		and the same of th	Energy resources (crude oil equivalent)	kg	5.12E+01 1.81E+02	1.19E+01 0	1.43E+00	6.02E+02 1.83E+02	8.18E-01 0	-4.54E+01 -6.90E+02
SSIT	ī.		0	Mineral resources (Iron ore equivalent)	kg		0	Ü		Ü	
ses	nicorne		her	Global Warming (CO2 equivalent)	kg	1.53E+02	3.21E+01 3.85E-02	4.81E+00 1.43E-02	1.58E+03	2.94E+00 2.93E-02	-1.47E+02
as	age to ea		nost	Acidification (SO2 equivalent) Ozone Depletion (CFC-11 equivalent)	kg	2.35E-01 0	3.85E-02 0	1.43E-02 0	2.00E+00 0	2.93E-02 0	-2.68E-01 0
act	n/Dich		to Atmosphere		kg	1.20E-02	1.28E-03	9.35E-04	6.65E-02	1.50E-03	-1.28E-02
Impact	Dorinto		2	Photochemical Oxidant Eutrophication (Phosphate equivalent)	kg ka	0	0	9.35E-04	0.05E-02	1.50E-03	-1.20E-02
				Lucropriioation (Filosphate equivalent)	KU					-	9

- A. "Production" stage is intended for two sub-stages listed below
- (1) "Raw material" production: consists of mining, transportation and raw material production.
- (2) "Product" production: consists of the parts processing, assembly and installation.
- B. "Distribution" stage is intended for transportation of produced product. Transportation of consumables and maintenance goods (e.g. replacement parts) for use of the product are included into "Use" stage.
- C. "Use" stage is intended for use of the product (active mode, standby mode, etc.) and production, transportation to disposal/recycle of consumables/maintenance goods (e.g. replacement parts).
- D. 'Disposition/Recycle' stage is intended for environmental impacts by product disposition/recycle, and deduction by recycling (e.g. impact reduction of raw material production)
- E. "Recycle Effect" illustrates an indirect environmental influences to other products/services by use of reclaimed materials/parts, and/or by supply of used products to other businesses for material reclaim/parts reuse Case 1: Use of reclaimed materials/parts: Sum of increase of environmental impact by collection activities of used materials/parts, and decrease by volume reduction of used materials/parts.

Case 2: Supply of used products to other businesses for material reclaim/parts reuse: Sum of increase of environmental impact by materials/parts reclaiming process, and decrease by volume reduction of new materials/parts production.

- A. Data of mineral ore on "Exhaustible resources" are presented in weight of pure ingredients (e.g. iron, aluminum) in the ore.
- B. Data on energy resources are presented based on origin in calorific value, e.g. Data on uranium ore presents weight of uranium concentrate, which is available for use as an atomic fuel.
- C. Data of discharge to water system are in actual figure (not calculated using unit function in inventory analyses).

III Impact analyses

Result of the "Impact analyses" is found in converting results of inventory analyses into total amount of a reference material (e.g. CO₂ in case of "Global Warming").

- A. Impact "by resource consumption" represents magnitude of impacts to resource depletion.
- B. Impact "by emission/discharge to environment" represents magnitude of impacts to Atmosphere. Water and Soil system.

IV Data entry format

- A. Exponential notation, after the decimal point to two, should be used.
- B. Indicate "0" instead exponential notation, if the result of calculation or estimation is considered as "zero" or negligible in comparison to related results.
- C. Indicate " " if calculation nor estimation can not be done, in order to differentiate to indicate "zero".
 - (BGD for material production are for production from mineral ore. Those data do not include reclaiming processes like recovery from scrap.)

[Notes for readers: Target product specific]

- 1. We include package and attached articles, such as CD-ROM, operation manual in the product weight, Toner container as standard is included in the use stage, not in the product weight.
- 2. Production stage: Environmental impacts on main product, toner supplied with and drum are included in this stage. Production of main product is included as China production. Toner and drum are included as Japan production.
- 3.Transportation stage: Marine transport distance of a main product is 2.600km and domestic transport distance based on PCR provisions is 100km.
- 4.Use stage: Based on PCR provision, impact on 1,500,000 sheets monochrome printing by user for five years is considered. 5.Disposal/Recycle: We have calculated on the basis of a performance-based recycle scenario
- This declaration was produced using Product Category Rule intended for a product model sold in the Japanese market and using the qualitative and quantitative data collected in Japan.

Product data sheet

(Input data and parameters for LCA)

Document control no.	F-03s-03
Product vendor	KYOCERA Document Solutions Inc.
EcoLEaf registration no.	AD-14-E399



PCR name	EP & IP Printer (PCR-ID:AD-04)	Product type	ECOSYS M3550idn				
LCA/LCIA in units of:	1 Unit	Product weight (kg)	24.2	Package (kg)	5.87	Weight total (kg)	30.07

1. Product information (per unit): parts etc. by material and by process/assembly method

	Bre	eakdown of p	rimary materials		Math breakdown of parts, which need to apply Processing / Assembly Base Units (Parts B, C)				
	Material name	Weight (kg)	Material name	Weight (kg)	Process name	Weight (kg)	Process name	Weight (kg)	
	Carbon steel(kg)	5.96E+00	Paper (kg)	5.98E+00	Press molding:Iron (kg)	6.03E+00	Parts assembly (kg)	3.00E+01	
	SUS (kg)	7.79E-02	Assembled circuit board (kg)	1.59E+00	Press molding:Nonferrous metal (kg)	7.61E-01			
*	Cu (kg)	6.43E-01	Medium-sized motor (kg)	1.37E+00	Injection molding (kg)	1.32E+01			
oduct	Al (kg)	2.07E-01			Blow molding (kg)	8.57E-02			
	Glass (kg)	9.78E-01			Glass molding (kg)	9.78E-01			
	Thermoplastics resin (kg)	1.32E+01							
	thermosetting resin (kg)	8.57E-02							
	Rrubber (kg)	3.36E-02							
	Subtotal	2.11E+01	Subtotal	8.94E+00					
		Total		3.01E+01	Subtotal	2.10E+01	Subtotal	3.00E+01	

Note

2. Production site information (per unit): Consumption and discharge/emission for production/processing/assembly within the site.

SOx and NOx should be indicated in SO₂, NO₂ equivalent.

ion	Classification	Energy	Material	Energy	Energy		
mpti	Distribution	Electricity (kWh)	Industrial water (kg)	Heavy oil as fuel (kg)	Gasoline as fuel (kg)		
ınsu	Quantity	4.37E+01	2.26E+02	3.24E-01	6.28E-03		
ਠੌ	Note						
arge	Classification	Water system	Atmosphere				
Disch	Distribution	BOD	CH4				
]/uois	Quantity	1.90E-04	1.22E-02				
Emis	Note	•					

Note

3. Distribution stage information (per unit): means, distance, loading ratio, consumptions and emissions/discharges.

.0	Means of transportation	Diesel truck:10 ton (kg·km)	Freight by ship (kg·km)						
	Conditions	Mass(kg)	Distance (km)	Loading Ratio(%w)	Load(kg·km)	Mass(kg)	Distance (km)	Loading Ratio(%w)	Load(kg·km)
	Quantity	3.01E+01	1.00E+02	4.60E+01	6.54E+03	3.01E+01	2.60E+03	1.00E+02	7.82E+04
	Note								

Note

4. Use stage (per unit): use condition (mode, term) including active mode, standby mode and maintenance.

4.1 Product and accessories subject to this analysis

	Classification	Consumption	Consumption	Process	Process	Process	Process	Process	Process
	Distribution	Industrial water (kg)	Electricity (kWh)	Diesel truck:2 ton (kg·km)	Press molding:Iron (kg)	Press molding:Nonferrous metal (kg)	Injection molding (kg)	Blow molding (kg)	Glass molding (kg)
	Quantity	4.16E+03	2.90E+03	1.29E+04	2.88E+00	2.46E-01	1.50E+01	7.91E-02	9.32E-02
	Note								
	Classification	Consumption	Consumption	Consumption	Consumption	Consumption	Consumption	Consumption	Consumption
roduct	Distribution	Parts assembly (kg)	Carbon steel(kg)	SUS (kg)	Cu (kg)	Al (kg)	Glass(kg)	Thermoplastics resin (kg)	thermosetting resin (kg)
Pro	Quantity	5.41E+01	2.85E+00	2.89E-02	2.88E-02	3.95E-01	9.32E-02	5.60E+01	7.91E-02
ш.	Note								
	Classification	Consumption	Consumption	Consumption					
	Distribution	Ruber(kg)	Paper (kg)	Assembled circuit board (kg)					
	Quantity	6.72E-02	3.21E+01	3.61E+00					
	Note								

Note

4.2 Disposition/Recycle information on consumables and replacement parts

	Classification	Process	Process	Process	Process	Process	Process	Process	Deduction
mables	Distribution	Recycle:to copper plate (kg)	Recycle:to Aluminum plate (kg)	Recycle:to Thermoplastic pellet (kg)	Recycle:to corrugated cardboard (kg)	Recycle:to Glass (kg)	Shredding (kg)	Recycle:to cold-rolled steel (kg)	Carbon steel(kg)
	Quantity	3.64E+00	3.95E-01	1.50E+01	3.21E+01	9.32E-02	5.41E+01	2.88E+00	2.85E+00
	Note								
ınsı	Classification	Deduction	Deduction	Deduction	Deduction	Deduction	Deduction		
Š	Distribution	SUS (kg)	Cu (kg)	Al (kg)	Glass (kg)	Thermoplastics resin (kg)	Paper (kg)		
J	Quantity	2.89E-02	3.64E+00	3.95E-01	9.32E-02	1.50E+01	3.21E+01		
	Note								

Note

5. Disposition/Recycle stage information (per product): process method and scenarios

	Classification	Process	Process	Process	Process	Process	Process	Process	Process
	Distribution	Diesel truck:10 ton (kg·km)	Diesel truck:2 ton (kg·km)	Electricity (kWh)	Incineration: Industrial waste (kg)	Shredding (kg)	Recycle:to cold-rolled steel (kg)	Recycle:to copper plate (kg)	Recycle:to Aluminum plate (kg)
	Quantity	2.61E+03	1.29E+04	3.60E-01	2.51E-01	3.00E+01	6.03E+00	3.61E+00	2.07E-01
	Note								
0	Classification	Process	Process	Process	Deduction	Deduction	Deduction	Deduction	Deduction
Scenario	Distribution	Recycle:to Thermoplastic pellet (kg)	Recycle to corrugated cardboard (kg)	Recycle:to Glass (kg)	Carbon steel(kg)	SUS (kg)	Cu (kg)	Al (kg)	Glass (kg)
cer	Quantity	1.32E+01	5.98E+00	9.78E-01	5.96E+00	7.79E-02	3.61E+00	2.07E-01	9.78E-01
S	Note								
	Classification	Deduction	Deduction						
	Distribution	Thermoplastics resin (kg)	Paper (kg)						
	Quantity	1.32E+01	5.98E+00						
	Note								

Note

6. Others